FORMTEC EDGE

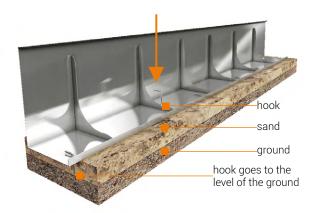


General recommendations:

- During the installation observe the compulsory security standards wear protective gloves and work clothes with long sleeves.
- During transport and storage, protect against mechanical damage.

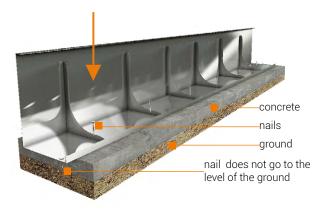
STEP > 1 TYPE 1

Installation of Formtec EDGE on the ground.




STEP > 1 TYPE 2

Installation of Formtec EDGE on bedding concrete.



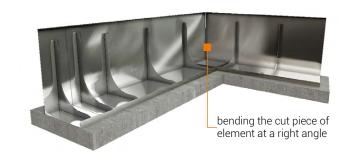
STEP 2

Connecting of Formtec EDGE.



STEP 3

Cutting the mountig foot and top of element at the corner. Bending the cut metal sheet.




STEP > 4 TYPE 1

Concreting of foundation slab.



STEP > 4 TYPE 2

Concreting of combined footing.



Copyrights in the catalog including all its concepts, individual cards, photographs and graphics belong to PARTEC SYSTEM Sp. z o. o. with its registered office in Poland, at 55-002 Kamieniec Wrocławski, Gajków, Swobodna 6, NIP 8961572931, REGON: 369182452. Reproduction, copyring or distribution in whole or in part, without the written permission of PARTEC SYSTEM Sp. z o. o., is prohibited. Legal basis - Polish law on copyright and related rights. (Journal of Laws No. 24/1994, item 83, as amended).